

RateView

CRISIL's outlook on near-term interest rates May 2024



Market Intelligence & Analytics



Contents

Anxious April	3
Factors influencing the outlook	4
April at a glance	6

Analytical contacts

Pooja Bandekar Associate Director, Fixed Income Research pooja.bandekar@crisil.com

With contributions from Atharva Akerkar, Chirag Baisani Dharmakirti Joshi Chief Economist, CRISIL Ltd dharmakirti.joshi@crisil.com

Dipti Deshpande Principal Economist, CRISIL Ltd dipti.deshpande@crisil.com

Pankhuri Tandon Senior Economist, CRISIL Ltd pankhuri.tandon@crisil.com

Roma Gurnani Media Relations M:+91 70662 92142 roma.gurnani@ext-crisil.com

Media contacts

Aveek Datta Media Relations M: +91 99204 93912 aveek.datta@crisil.com

Anxious April

The yield on the old 10-year benchmark government security (G-sec; 7.18% GS 2033) opened April at 7.11% and closed at 7.20%, up 15 basis points (bps) from its March close of 7.05% and above CRISIL's forecast range of 7.07-7.17%.

The first week started on a weak note, tracking a surge in US Treasury yields and increase in crude oil prices. Securities traded in a narrow price range until the outcome of the Reserve Bank of India's Monetary Policy Committee (MPC) meet in April was known. The MPC kept the key repo rate unchanged at 6.50% for the seventh time in a row. In response, the old 10-year benchmark 7.18% GS 2033 closed at 7.12% and the new one (7.10 GS 2034) at 7.09%.

In the next week, too, bonds opened with a negative bias as the upswing in US Treasury yields and crude continued. Data released on April 12 showed that India's Consumer Price Index (CPI)-based inflation for March printed at 4.85%, lower than the previous month's 5.09%. However, US CPI inflation in March accelerated to 3.48% from the previous month's 3.15%. The RBI announced the G-sec auction cut-off of the new 10-year and 15-year paper at 7.10% and 7.23%, respectively. Reacting to the US inflation data, the yield on the old 10-year benchmark closed at 7.18%, while that on the new one closed at 7.14%.

Yields continued the upward journey in the third week owing to foreign portfolio investor (FPI) outflows and worries over the global economy. Geopolitical tensions and apprehensions around the timing of rate cuts in the US also put pressure on sentiment. As a result, the old 10-year benchmark yield closed at 7.23% and the new one at 7.16%.

The fourth week began with a softening of yields, largely because of short covering. As the week progressed, yields hardened on short bets by traders, ahead of the G-sec auction. A decline in US Treasury yields and lower crude oil prices also kept market sentiment upbeat. Thus, the week ended on a positive note with the old benchmark paper closing at 7.20% and the new one at 7.16%, marking the first weekly decline in the new fiscal.

CRISIĽs outlook

On interest rates

Benchmark	April 30, 2024 (A)	May 31, 2024 (P)	July 31, 2024 (P)
10-year G-sec yield*	7.20%	7.07% - 7.17%	7.09% - 7.19%
10-year SDL yield	7.48%	7.37% - 7.47%	7.41% - 7.51%
10-year corporate bond yield	7.52%	7.42% - 7.52%	7.47% - 7.57%

A: Actual; P: Projected (7.10 GS 2034) Source: CRISIL MI&A Research

One-month view

In May, domestic G-sec yields are likely to be influenced by factors such as movements in crude oil prices, rupeedollar equation, expectation of election outcome, one-time annual dividend by the RBI, inflows of FPI and domestic funds into the debt market and announcement of G-sec auctions, among others.

Three-month view

The 10-year G-sec yield is expected to react to crude oil prices, global interest rates, the CPI inflation print, FPI flows and expectations of US Federal Reserve's rate decision. The outcome of the general election, global cues and liquidity concerns can also impact the yields.

Framework for the outlook

CRISIL provides its outlook on key benchmark rates for different debt classes — 10-year G-secs, state development loans (SDLs) and corporate bonds — based on statistical models and inputs from our in-house experts. We also incorporate our views on policy expectations, macroeconomic outlook, key events (local and global) and market factors (liquidity and demand/ supply).

Note: All yields are volume-weighted averages during the last trading hour of that day

Factors influencing the outlook

Economic parameter	Our view	Impact on yields
GDP growth	 We expect real GDP growth to moderate to 6.8% this fiscal from 7.61% last fiscal. High interest rates and lower fiscal impulse will temper growth. Uneven growth in key trade partners will restrict the export recovery. But budgetary support to capex and rural incomes will support the overall economic growth. Real GDP growth accelerated to 8.4% on-year in the third quarter of fiscal 2024 from 8.1% in the previous quarter. 	t
CPI inflation	 We expect CPI inflation to soften to 4.5% in fiscal 2025 from an estimated 5.4% in the previous fiscal. Food — the pain point for inflation last fiscal — could ease if monsoon turns favourable this year, as weather forecasts suggest. Weather risks and the uptick in crude oil prices will be the key monitorables. In March, CPI inflation eased to 4.9% from 5.1% in the previous month. 	ŧ
RBI's monetary policy	 We expect two policy rate cuts by the RBI this fiscal. Given the uneven inflation trends, the MPC is awaiting clearer signs of easing towards the 4% target before cutting rates. Risks from weather, crude prices and US interest rates are the monitorbales. The MPC kept policy rates unchanged in its April meeting, while sticking to its stance of withdrawal of accommodation. 	+
Fiscal health	 The budget proposes to reduce the Centre's fiscal deficit to 5.1% of GDP this fiscal from 5.8% of GDP last fiscal. Gross market borrowing is estimated at Rs 14.1 lakh crore for fiscal 2025, 8.4% lower on-year. The government plans to borrow 53.1% of the budgeted borrowings in the first half of the fiscal. 	ŧ
Crude oil prices	 We expect crude prices to average in the \$83-88 per barrel range this fiscal compared with \$83 per barrel last fiscal. Brent crude oil prices increased to \$90.1 per barrel on average in April, 5.4% higher on-month and 7.1% higher on-year. 	1

¹NSO Second Advance Estimate

Economic parameter	Our view	Impact on yields
Current account balance	 We expect the current account deficit (CAD) to average at 1.0% of GDP this fiscal, the same as our estimate for last fiscal. Moderation in domestic growth and resilience in exports, given the forecasted uptick in global trade volume this year over last, will keep the trade deficit and, hence, CAD in check. CAD narrowed to 1.2% of GDP in the third quarter of fiscal 2024 from 1.3% of GDP the previous quarter. 	I
US Federal Reserve's stance	 S&P Global expects the Fed to start cutting rates in December, later than its earlier forecast of July. At its April-May meeting, the Federal Open Market Committee (FOMC), the rate setting panel of the Fed, kept its policy rate unchanged at 5.25-5.50% for the sixth consecutive time. 	\leftrightarrow
Liquidity indicators	 Supply: Buyback of G-secs worth Rs.40,000 crore, which is expected to impact liquidity and ease short-term yields in May. In Apil, ~52% of the budgeted amount was accepted in SDL auctions. Commercial paper issuances during the month stood at Rs 82,500 crore and corporate bond at Rs 36,720 crore compared with Rs 150,860 crore and Rs 127,307 crore in March, respectively. Demand: Continued demand seen for duration bonds from long-term investors such as pension funds and insurance companies. 	+
- Call rates/ liquidity- adjustment facility	 Interbank call WAR money rates averaged at 6.56% in April, marginally above the RBI's repo rate of 6.5%. Liquidity in the banking system has improved in the current fiscal, after having remained in deficit for most of the last fiscal. Government spending and some intervention by the central bank in the forex market brought about the improvement. The surplus liquidity prompted the RBI to conduct seven variable rate reverse repo (VRRR) auctions to absorb the excess cash. 	Ļ

7.14%

7.12%

7.10%

April at a glance 10-year G-sec benchmark yield

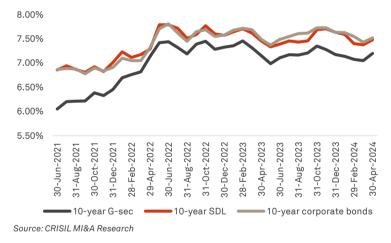


Higher than expected

US CPI data

Source: CRISIL MI&A Research

Benchmark yields harden across securities



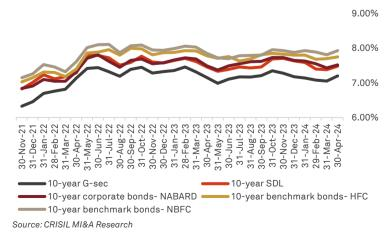
The yield on the 10-year benchmark G-sec closed April at 7.20%, up 15 bps from its March close. The yield on the 10-year SDL closed at 7.48%, up 10 bps from 7.38%. Yield on corporate bonds (10-year PSU FI) also hardened 9 bps to close at 7.52%.

Short bets ahead of Gsec auction

Fall in crude oil prices

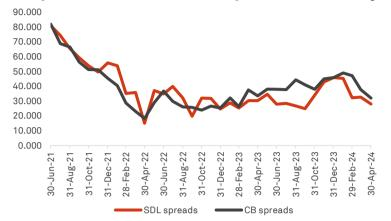
and Short covering

10-year G-sec/SDL/ corporate bonds benchmark yields



The yield on the 10-year benchmark AAArated PSU bonds closed at 7.52%, up from 7.43% in March, and that on AAA-rated NBFCs hardened 12 bps on-month to close at 7.93% in April. Housing finance companies closed at 7.75% in April, up 5 bps from 7.70% in March.

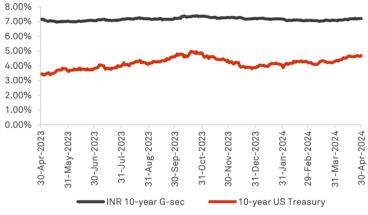




Corporate bond and SDL spreads over 10-year benchmark G-sec ease

Source: CRISIL MI&A Research

US Treasury yields harden

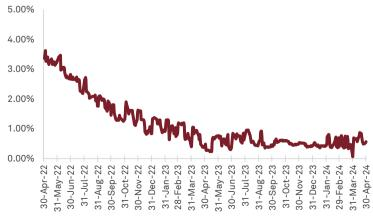


The 10-year benchmark SDL spread over the 10-year benchmark G-sec closed April at 28 bps, 5bps down from 33 bps in March. The 10-year AAA-rated public sector corporate bond spread narrowed from 38 bps to 32 bps. The 12-month average spreads for the 10-year benchmark SDL and corporate bond over the 10-year benchmark G-sec were ~34 bps and ~41 bps, respectively.

The 10-year US Treasury yields hardened and closed April at 4.69%, up 49 bps from 4.20% in March. The monthly average spread between the domestic benchmark 10-year G-sec yield and the 10-year Treasury yield eased to 261 bps.

Source: CRISIL MI&A Research

Term premium between 10-year benchmark G-sec and TREPS broadened



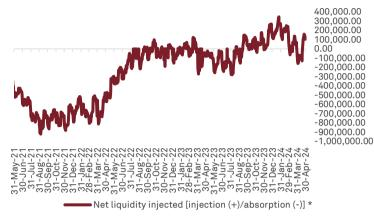
The average spread between the 10-year benchmark G-sec yield and the tri-party repo (TREPS) increased to ~64 bps in April from ~53 bps in March. The 12-month average spread was ~55 bps.

Source: CRISIL MI&A Research



Systemic liquidity

Net liquidity injected [injection (+)/absorption (-)]* (Rs crore)



In April, the average systemic liquidity surplus was ~Rs 0.17 lakh crore compared with a deficit of ~Rs 0.31 lakh crore in March. The central bank had conducted various VRRR auctions, which had helped to a certain extent. The average deficit over the past 12 months was Rs 0.056 lakh crore.

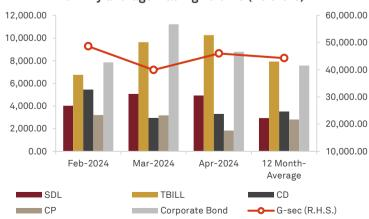
* Net liquidity is calculated as repo + MSF + standing liquidity facility - reverse repo Source: CRISIL MI&A Research

Benchmark spreads over G-secs

Spreads over G-Sec*				
Rating category	Date	PSUs / Corporates	NBFC	HFCs
AAA	31-Mar-24	0.45%	0.77%	0.60%
	30-Apr-24	0.41%	0.70%	0.50%
AA+	31-Mar-24	0.77%	1.20%	1.02%
	30-Apr-24	0.67%	1.10%	1.07%
AA	31-Mar-24	1.08%	2.18%	1.83%
	30-Apr-24	1.00%	2.09%	1.76%
AA-	31-Mar-24	2.00%	3.38%	2.49%
	30-Apr-24	1.90%	3.35%	2.46%

Note: * Spreads are for five-year securities over annualised G-sec yield; selection of representative issuers has been re-evaluated as per periodic review Source: CRISIL MI&A Research

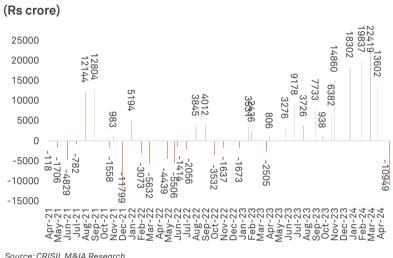
Trading volume across securities Monthly average trading volume (Rs crore)



In April, G-sec trading volume increased 15.18% on-month. SDL volume, meanwhile, decreased 2.66% after rising 25.94% in March. The volume in T-bills rose 6.49% on-month and that in certificates of deposit (CDs), 11.73%. Commercial papers saw 42.19% decrease in volume and corporate bonds, 21.77%.

Source: CRISIL MI&A Research





FPIs turned to be net sellers in debt

Net FPI outflow from debt was Rs 10,949 crore in April, compared with an inflow of Rs 13,602 crore in March. In April, the FPIs were overall net sellers.

Source: CRISIL M&IA Research

Rating upgrades and downgrades in April 2024

Upgrades			
Old rating	New rating		
CARE A+	CARE AA-		
CRISIL AA	CRISIL AA+		
[ICRA]A+	[ICRA]AA-		
IND BBB+	IND AA		
CRISIL AA	CRISIL AA+		
[ICRA]AA(SO)	[ICRA]AA+(SO)		
	CARE A+ CRISIL AA [ICRA]A+ IND BBB+		

Downgrades			
Issuer name	Old rating	New rating	
HDFC Credila Financial Services Ltd	CARE AAA	CARE AA-	
HDFC Credila Financial Services Ltd	[ICRA]AAA	[ICRA]AA	
Parsvnath Estate Developers Pvt Ltd	IVR C	IVR D	
Adani Capital Pvt Ltd	CRISIL AA-	CRISIL A+	
Inditrade Microfinance Ltd	ACUITE BBB-	ACUITE D	

About CRISIL Limited

CRISIL is a leading, agile and innovative global analytics company driven by its mission of making markets function better. CRISIL, its subsidiaries and associates, provide ratings, gradings, data, research, analytics and solutions, infrastructure advisory, and benchmarking services to its clients. Details of the services provided by CRISIL are available at https://crisil.com/. It is majority owned by S&P Global Inc (SPGI), a leading provider of transparent and independent ratings, benchmarks, analytics, and data to the capital and commodity markets worldwide. Details of the services provided by SPGI are available at https://www.standardandpoors.com/en_US/web/guest/home

About CRISIL Research

CRISIL Research, a division of CRISIL, is India's largest independent integrated research house and is registered as a Research Analyst with SEBI (Registration No INH000007854). We provide insights, opinion, analysis, and data on the Indian economy, industry, capital markets, and companies. We also conduct executive training programs, predominantly in the area of credit and risk management. We are India's one of the most credible providers of economy and industry research. Our analysis is supported by inputs from our large network of sources, including industry experts, industry associations, and trade channels. We play a key role in India's fixed income markets, being the largest provider of valuation of fixed income securities to the mutual fund, insurance, and banking sector in the country. We are also a prominent provider of debt and hybrid indices to India's mutual fund and life insurance industries as benchmarks for performance assessment. CRISIL Research also undertakes Equity and Debt valuation, publishes Mutual Fund Ranking for mutual fund schemes (across equity, debt, and hybrid asset classes) and provides Portfolio Analytics for Institutional Investors, which involves deep analysis of portfolio for corporates, pension funds, and provident funds at an asset class level. Our platform for wealth managers, Alphatrax, offers in-depth analysis of performance and portfolio-based attributes for diverse asset classes. It also enables investors to assess industry and company level risks based on CRISIL's proprietary models. We also provide Equity Support services to the domestic market intermediaries that use our research reports to assist their clients in making investment decisions in relation to listed or to be listed securities in India. Quantix, our integrated data and analytics platform, finds use in diverse functions across the financial sector, corporates, and consulting firms including business strategy, deal/ loan origination, credit underwriting, risk monitoring, and treasury/ investment management. Our Company reports (that combine select financial and non-financial data, analytics from our proprietary risk models, and commentary on company's financial performance) are used by large commercial banks and financial institutions as part of their credit/risk management process.

Our SME Performance Gradings, used by lenders, assess creditworthiness of SME enterprises relative to the peers leveraging our proprietary grading model. The framework includes assessment of entity-level financial and operating performance, as well as industry-level drivers.

Our defining trait is the ability to convert information and data into expert judgments and analytics with utmost objectivity. We leverage our deep understanding of the macro-economy and our extensive sector coverage to provide unique insights on micro-macro and cross-sectoral linkages.

Our talent pool comprises of economists, sector experts, company analysts and information management specialists.

CRISIL Privacy Notice

CRISIL respects your privacy. We may use your contact information, such as your name, address, and email id to fulfil your request and service your account and to provide you with additional information from CRISIL. For further information on CRISIL's privacy policy please visit www.crisil.com/privacy.

Analyst Disclosure

Notwithstanding any member(s) of the team who are involved in the preparation of this Report and/or whose names are published as part of this Report and their relatives, having financial interest or actual/ beneficial ownership in the form of securities holding (of less than 1%), at an individual level, if any, with any of the members having served as officers, directors, or employees of the companies in the last 6 months or having engaged in market making activities, in the subject companies, there exists no material conflict of interest which can affect the neutrality or bias the output of the Report, due to reasons including but not limited to deployed procedural safeguards such as objective methodology and criteria followed in the process of execution with no influence at an analyst level and the outputs being executed on an aggregated basis, with no separate analysis at individual company level.

Terms and Conditions

This Report is based on data publicly available or from sources considered reliable. CRISIL Research does not represent that the Report is accurate or complete and hence, it should not be relied upon as such. Opinions expressed herein are our current opinions as on the date of this report. Nothing in this report constitutes investment, legal, accounting or tax advice or any solicitation, whatsoever. The subscriber/ user assumes the entire risk of any use made of this data/report. CRISIL especially states that, it has no financial liability whatsoever, to the subscriber/ users of this report.

The report is for use within the jurisdiction of India only. Nothing in this report is to be construed as CRISIL providing, or intending to provide, any services in other jurisdictions where CRISIL does not have the necessary permissions and/ or registration to carry out its business activities. The user will be solely responsible for ensuring compliance for use of the report, or part thereof, outside India. CRISIL Research operates independently of and does not have access to information obtained by CRISIL's Ratings division and/ or CRISIL Risk and Infrastructure Solutions Limited (CRIS), which may, in their regular operations, obtain information of a confidential nature. The views expressed in this Report are that of CRISIL Research, and not of CRISIL Ratings or CRIS.

Company Disclosure

- 1. CRISIL Research or its associates do not provide investment banking or merchant banking or brokerage or market making services.
- 2. CRISIL Research encourages independence in research report preparation and strives to minimise conflict in preparation of research reports through strong governance architecture comprising of policies, procedures, and disclosures.
- 3. CRISIL Research prohibits its analysts, persons reporting to analysts, and their relatives from having any financial interest in the securities or derivatives of companies that the analysts cover.
- 4. CRISIL Research or its associates collectively may own 1% or more of the equity securities of the Company mentioned in the report as of the last day of the month preceding the publication of the research report.
- 5. CRISIL Research or its associates may have financial interest in the form of holdings in the subject company mentioned in this report.
- 6. CRISIL receives compensation from the company mentioned in the report or third party in connection with preparation of the research report.
- 7. As a provider of ratings, grading, data, research, analytics and solutions, infrastructure advisory, and benchmarking services, CRISIL or its associates are likely to have commercial transactions with the company and may receive compensation for the services provided.
- 8. CRISIL Research or its associates do not have any other material conflict of interest at the time of publication of the report.
- 9. No material disciplinary action has been taken against CRISIL Research or its analysts by any Regulatory Authority impacting Research Analyst activities.

Argentina | Australia | China | Colombia | Hong Kong | **India** | Japan | Poland | Singapore | Switzerland | UAE | UK | USA **CRISIL Limited:** CRISIL House, Central Avenue, Hiranandani Business Park, Powai, Mumbai – 400076. India Phone: + 91 22 3342 3000 | Fax: + 91 22 3342 3001 | www.crisil.com